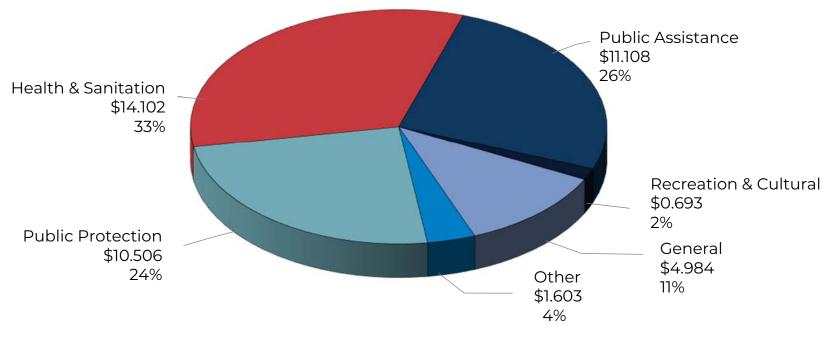
County of Los Angeles 2023-24 Recommended Budget Charts

Fesia Davenport Chief Executive Officer



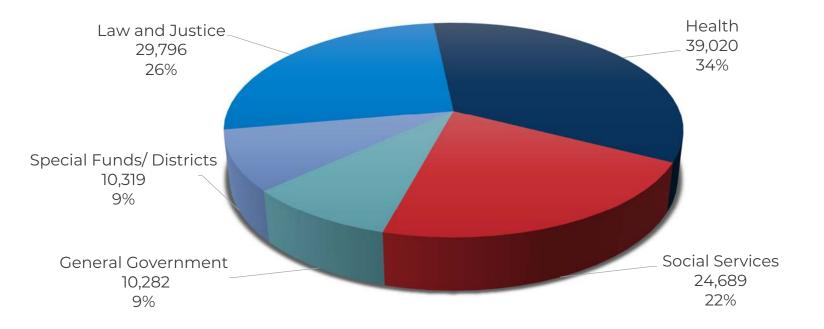




Amount in billions

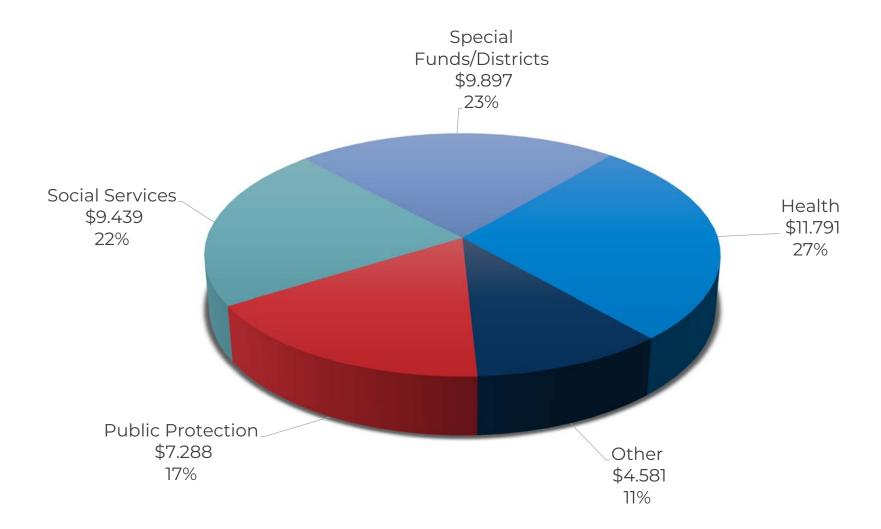
	FY 2022-23 Final Adopted Budget	FY 2023-24 Recommended Budget	Change From Prior Year	% Change From Prior Year
Total General County	\$33.333	\$33.099	(\$0.234)	-0.7%
Special Funds/Districts	11.309	9.897	(1.412)	-12.5%
Total Budget	\$44.642	\$42.996	(\$1.646)	-3.7%
Budgeted Positions	113,592	114,106	514	0.5%

CEO. 2023-24 Recommended Budgeted Positions: 114,106



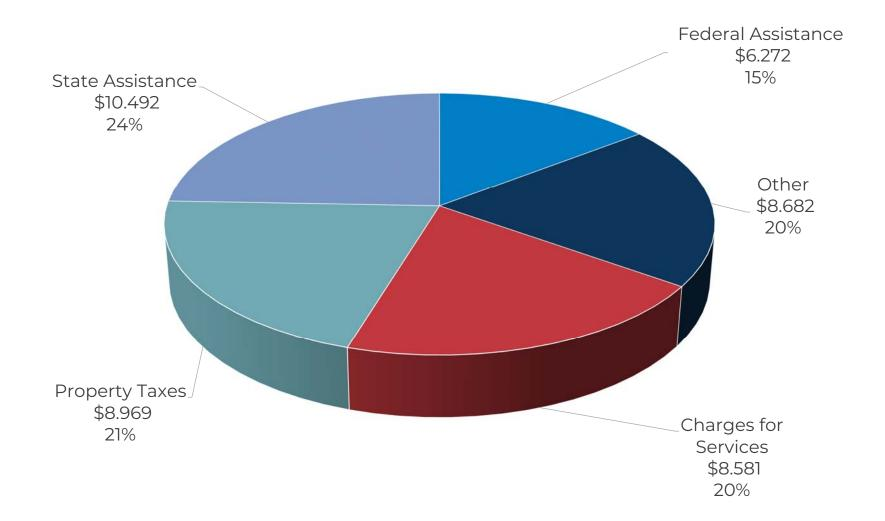
Law and Justice		Health		Social Services			General Government	
Agricultural Commissioner	432	Health Services	7,672	Aging & Disat	oilities	563	Arts & Culture	51
Alternate Public Defender	361	Hospital Enterprise 19,199		Children & Family Services		9,747	Assessor	1,378
Animal Care & Control	390	Mental Health 6,704		Military & Veterans Affairs		47	Auditor-Controller	627
Child Support Services	1,467	Public Health	5,445	5,445 Public Social Serv		14,332	Beaches & Harbors	356
Consumer & Business Affairs	156	Total	39,020	Total		24,689	Board of Supervisors	486
District Attorney	2,161		-				Chief Executive Officer	523
Grand Jury	5			County Counsel	719			
Justice, Care & Opportunities	76		<u> </u>	Economic Opportunity	195			
Medical Examiner-Coroner	261	Special Funds/Districts				Human Resources	588	
Probation	5,520	Fire Department			4,804		Internal Services	2,152
Public Defender	1,194	LA County Library			1,295		Museum of Art	12
Regional Planning	203	Public Works Internal Svs Fund		al Svs Fund	4,220		Museum of Natural History	7
Sheriff	17,481		Total		10,319		Parks and Recreation	1,529
Trial Court Operations	50						Registrar-Recorder/CC	1,169
Youth Development	39						Treasurer & Tax Collector	490
Total	29,796						Total	10,282

CEO. Total Requirements: \$42.996 Billion

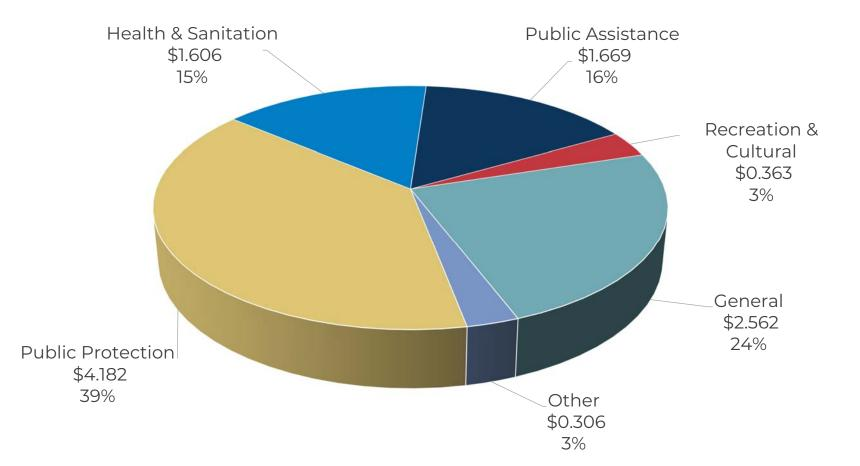


Amount in billions

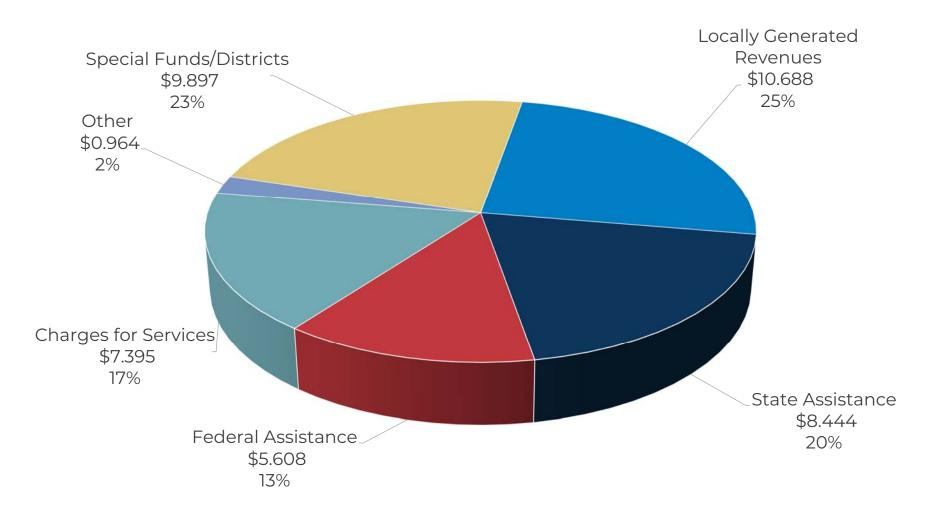
CEO. Total Resources: \$42.996 Billion



CEO. Net County Cost by Function: \$10.688 Billion

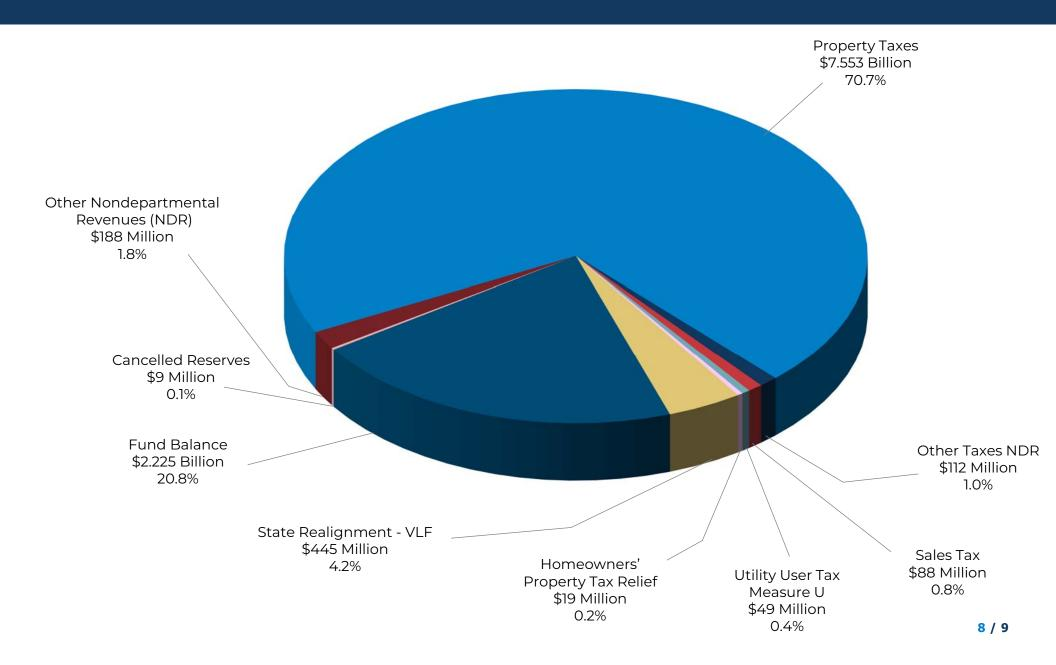


CEO. Total Revenue: \$42.996 Billion



CEO.

Locally Generated Revenues: \$10.688 Billion



Thank you.